Rayat Shikshan Sanstha's





FEEDBACK ANALYSIS: 2018-19ACTION TAKEN REPORT ON FEEDBACK

S.N.	Feedback collected	Action Taken Report			
1	Feedback from Students: 1. Implementation of Choice Based Credit Pattern in the curriculum. 2. Classroom atmosphere be modified by installing sophisticated equipment's such as digital boards, individual chairs, projectors, lightings, etc.	 Feedback communicated to university authorities. In response the university issued a circular for the implementation of Choice Base Credit Pattern. Sophisticated equipment's were installe in class rooms in a phased manner. 			
2	Feedback from Alumni: 1. Exposure to industry/industrial visits. 2. Motivation be given for co-curricular and extra-curricular activities 3. Mentoring be channelized for the students follow up	 Organized more industry visits for experiential learning. More exposure was given to co-curricular and extra-curricular activities. Mentor- Mentee Scheme was channelized to work more efficiently at personal level to track the progression in the studies. 			
3	 Feedback from parents: Students can be taught with different perspectives of applications so that they can come up with innovations. Parents Meet may be organized and guidelines be given to parents for the follow up of the academic progress of the wards. 	 More emphasis was given on the practical, experiential and interactive learning to bring innovations. Guidelines and overview of the curriculum were given to parents to trace the academic progress of their wards. 			
4	Feedback from employers: 1. Skill based courses be initiated 2. Entrepreneurial / job related skills may be inculcated among the students.	 Several skills based / add-on courses were introduced and students got benefitted. Workshops on entrepreneurship development and hands on training were organized. 			







Rayat Shikshan Sanstha's

RADHABAI KALE MAHILA MAHAVIDYALAYA, AHMEDNAGAR INTERNAL QUALITY ASSURANCE CELL

FEEDBACK ANALYSIS: 2018-19

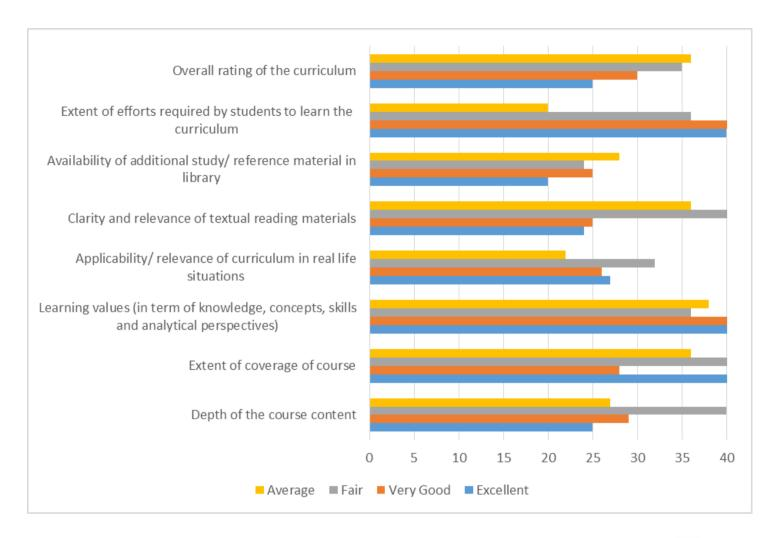
The feedback analysis is based on four point scale. Excellent=4, Very Good: 3, Fair:2, Average:1

Feedback from Students on Curriculum

S.N.	Parameters	Number of Feedbacks obtained				
3.N.		Excellent	Very Good	Fair	Average	
1	Depth of the course content	25	29	40	27	
2	Extent of coverage of course	43	28	41	36	
3	Learning values (in term of knowledge, concepts, skills and analytical perspectives)	42	41	36	38	
4	Applicability/ relevance of curriculum in real life situations	27	26	32	22	
5	Clarity and relevance of textual reading materials	24	25	42	36	
6	Availability of additional study/ reference material in library	20	25	24	28	
7	Extent of efforts required by students to learn the curriculum	40	42	36	20	
8	Overall rating of the curriculum	25	30	35	36	



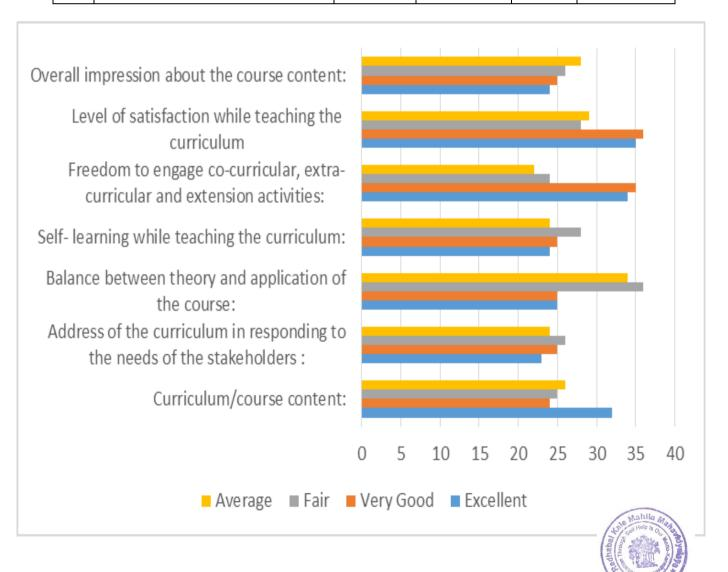
Feedback from Students on Curriculum





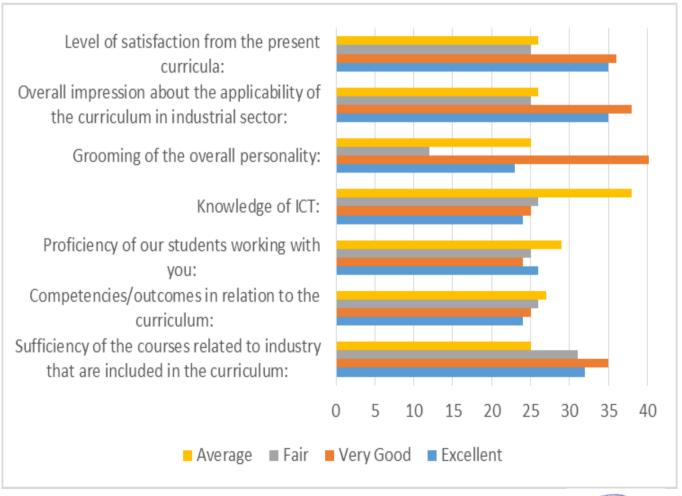
Feedback from Teacher on Curriculum

S.N.	Parameter	Number of Feedbacks Obtained				
		Excellent	Very Good	Fair	Average	
1	Curriculum/course content:	32	24	25	26	
2	Address of the curriculum in responding to the needs of the stakeholders:	23	25	26	24	
3	Balance between theory and application of the course:	25	25	36	34	
4	Self- learning while teaching the curriculum:	24	25	28	24	
5	Freedom to engage co- curricular, extra- curricular and extension activities:	34	35	24	22	
6	Level of satisfaction while teaching the curriculum	35	36	28	29	
7	Overall impression about the course content:	24	25	26	28	



Feedback from Employer on Curriculum

	Parameter	Number of Feedbacks Obtained				
S.N.		Excellent	Very Good	Fair	Average	
1	Sufficiency of the courses related to industry that are included in the curriculum:	32	35	31	25	
2	Competencies/outcomes in relation to the curriculum:	24	25	26	27	
3	Proficiency of our students working with you:	26	24	25	29	
4	Knowledge of ICT:	24	25	26	38	
5	Grooming of the overall personality:	23	45	12	25	
6	Overall impression about the applicability of the curriculum in industrial sector:	35	38	25	26	
7	Level of satisfaction from the present curricula:	35	36	25	26	





Feedback from Alumni on Curriculum

	Parameter	Number of Feedbacks Obtained			
S.N.		Excellent	Very Good	Fair	Average
1	Quality of academics in the institution	25	25	35	34
2	How do you rate your personality development after learning the curriculum	26	26	26	35
3	Engagement of co-curricular activities in the college	34	25	24	36
4	Engagement of extra-curricular activities in the college	35	23	25	38
5	Relevance of the curriculum in your day to day life	36	23	29	38
6	Conduct of the practical's/study tours/internships/project work in the institution	28	24	35	39
7	Overall academic progress	29	28	37	34
8	Result of the college	35	29	36	35

